# yelobrik odt 1540

# Serial and GPI Fiber Transceiver (CWDM)

- Extend serial and GPI connections up to 40km
- Supports serial RS232 or RS422 or RS485
- 2 x GPI connections
- Select from 18 fiber wavelengths (CWDM)
- LC/PC duplex fiber connections
- Switchable RX/TX crossover
- Automatic or manual data direction
- Switchable end of line termination
- 'Plug and Play' No PC software drivers needed
- Supports all serial protocols (standard or proprietary)
- 300 460K Baud (auto sensing and auto adjusting)

The ODT 1540 is a multi-function CWDM compatible module which (when used with another ODT 1540 in the remote location) will extend the reach of serial RS232, RS422 or RS485 as well as two GPI (general purpose I/O) up to 40km over fiber. 18 wavelength sections are provided for CWDM use.

A single RJ45 electrical serial connection can be configured for RS232, RS422 or RS485 serial standards. A separate RJ45 connector is provided for two electrical GPI inputs and outputs. Serial communications and GPI are transmitted and extended over the same fiber link.

The ODT 1540 is completely agnostic to the serial protocol used, and supports all standard protocols and proprietary protocols at data rates from 300 to 460K Baud (auto sensing and auto adjusting).

The integrated dip switch provides precise control over the serial mode of operation with selections for the serial standard, serial termination, RX/TX crossover and RS422/485 data direction (automatic or manual). Data activity LEDs are provided for the serial port and the GPI port under the respective RJ45 connectors.

The ODT 1540 also supports mixing and matching of serial standards. For example: the transmitting module can have a RS232 input, and the receiving module can be set for

The ODT 1540 is 100% plug and play, hot pluggable and no special software drivers are required.

# **CWDM Wavelength Options.** (select one)

Wave- length	TX Power	RX Sensitivity	Option #	Wave- length	TX Power	RX Sensitivity	Option #
1270nm	-5 to 0 dBm	-21dBm	OH-TR-54-1270-LC	1450nm	-5 to 0 dBm	-21dBm	OH-TR-54-1450-LC
1290nm	-5 to 0 dBm	-21dBm	OH-TR-54-1290-LC	1470nm	-5 to 0 dBm	-21dBm	OH-TR-54-1470-LC
1310nm	-5 to 0 dBm	-21dBm	OH-TR-54-1310-LC	1490nm	-5 to 0 dBm	-21dBm	OH-TR-54-1490-LC
1330nm	-5 to 0 dBm	-21dBm	OH-TR-54-1330-LC	1510nm	-5 to 0 dBm	-21dBm	OH-TR-54-1510-LC
1350nm	-5 to 0 dBm	-21dBm	OH-TR-54-1350-LC	1530nm	-5 to 0 dBm	-21dBm	OH-TR-54-1530-LC
1370nm	-5 to 0 dBm	-21dBm	OH-TR-54-1370-LC	1550nm	-5 to 0 dBm	-21dBm	OH-TR-54-1550-LC
1390nm	-5 to 0 dBm	-21dBm	OH-TR-54-1390-LC	1570nm	-5 to 0 dBm	-21dBm	OH-TR-54-1570-LC
1410nm	-5 to 0 dBm	-21dBm	OH-TR-54-1410-LC	1590nm	-5 to 0 dBm	-21dBm	OH-TR-54-1590-LC
1430nm	-5 to 0 dBm	-21dBm	OH-TR-54-1430-LC	1610nm	-5 to 0 dBm	-21dBm	OH-TR-54-1610-LC



# **Technical Specifications**

#### Serial I/O

EIA/ETA RS232C / RS422 / RS485 (selectable)

Connector - RI45

Baud rate - Auto sense and auto adjust from 300 to 460k

Serial setting dip switch provides settings for

- Select RS232 / RS422 / RS485 modes
- · Select serial termination (for end of line)
- RX/TX crossover to flip the RX and TX if needed
- Set RS422/485 data direction to automatic or manual if needed

LED status indicators (under RJ45 connector) Serial TX activity + Serial RX activity

RS422/485 Max number of electrical nodes = 25

ESD protection for up to 26kV

#### GPI I/O

2x general purpose inputs + 2x general purpose outputs

Connector RJ45

#### GPI Inputs

- External passive closure between pins (short) to trigger
- Max input switching frequency 25Hz (50 operations / second)
- Input insulation 3.75kV

#### GPI Outputs:

- Internal contact closure (relay)
- Max switching frequency 25Hz (50 operations / second)
  Max switching power 220VDC / 0.25A or 250VAC / 0.25A
  Output insulation 3.75kV

LED status indicators (under RJ45 connector) GPI Input 1 activity / GPI Input 2 activity GPI Output 1 activity / GPI Output 2 activity

### **Fiber Optic**

Power

Model #

### 1x fiber optic input (SMF)

(Range 1270-1610nm, Sensitivity -3dBm to -23dBm)

1x fiber optic output (SMF) CWDM (ITU-T G.694.2) 18 selectable wavelengths (see table) Duplex (Singlemode) using LC/PC Connections

RX and TX activity LEDs on side of module next to fiber I/O

Max. distance approx. 40km (24.8 miles - Singlemode)

+12VDC @ 1.6W nominal without SEP +12VDC @ 2.1W nominal with SFP (supports 7 - 15VDC input range)

**Physical** Size: 120mm x 42mm x 22mm (4.73" x 1.65" x 0.86") including connectors

Weight: 125g (4.4oz)

5 - 40°C (41 - 104°F) 90% Humidity (non condensing) **Ambient** ODT 1540 - (EAN# 4250479315433)

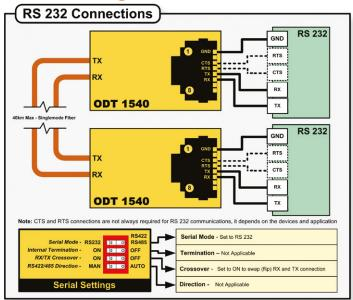
**Includes** Module, AC power supply

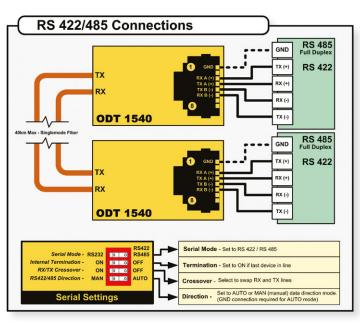
ODT1540-rev10 Specifications subject to change

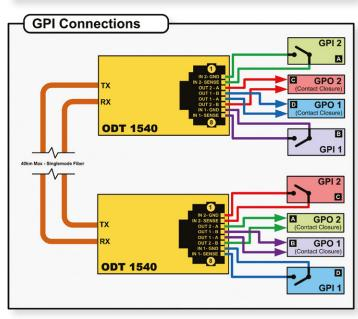


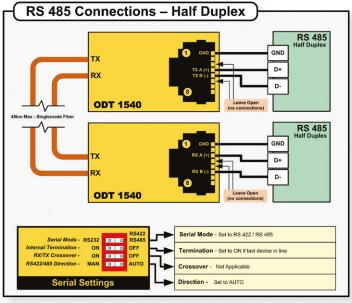
# Yelobrik odt 1540

# **Connection Diagrams**









## **Power Adapter Options**

The kit INCLUDES AC power supplies. The power adapters below are optional.



P-TAP 1000 Use with a standard battery P-TAP power source.



**XLR 1000** Use with a standard 4 pin XLR camera battery power source.

## **Fiber Adapter Options**

These adapter kits allow the use of ST or SC fiber connections on the module. SMF 0.5m (19.6") tail introduces less than 0.25dB attenuation.



LC/SC DUP LC/PC to SC/PC Adapter



ODT1540-rev10 Specifications subject to change